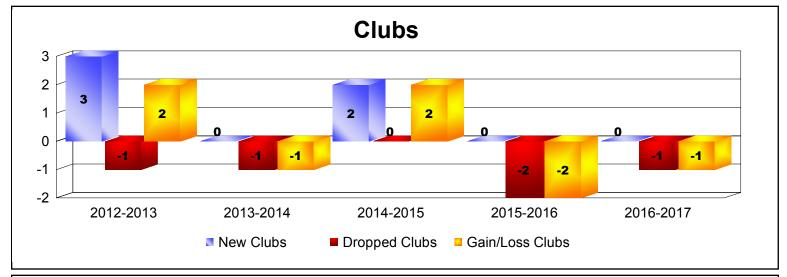
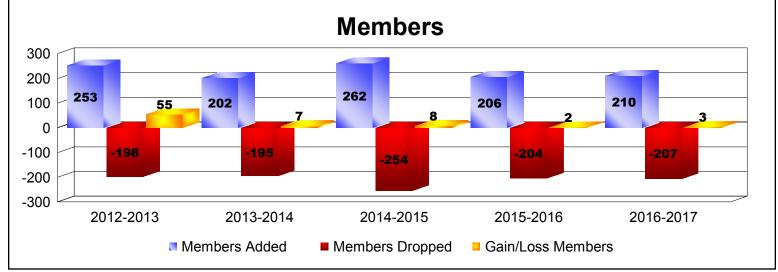
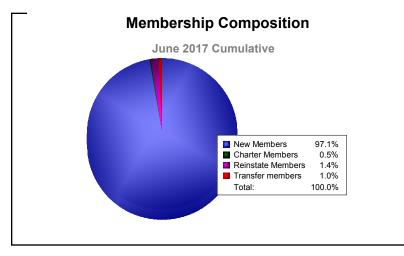
District LD 9

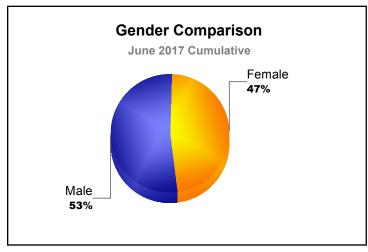
As of June 2017 Cumulative

Year	New Clubs	Dropped Clubs	Gain/ Loss Clubs	New Members	Charter Members	Reinstate Members	Transfer Members	Total Member Added	Total Members Dropped	Gain/ Loss Members
2012-2013	3	-1	2	166	76	7	4	253	-198	55
2013-2014	0	-1	-1	179	3	18	2	202	-195	7
2014-2015	2	0	2	204	49	7	2	262	-254	8
2015-2016	0	-2	-2	178	4	17	7	206	-204	2
2016-2017	0	-1	-1	204	1	3	2	210	-207	3
Average	1	-1	0	186	27	10	3	227	-212	15









MBR0065 Page 1 of 1 7/21/2017 12:49:12PM